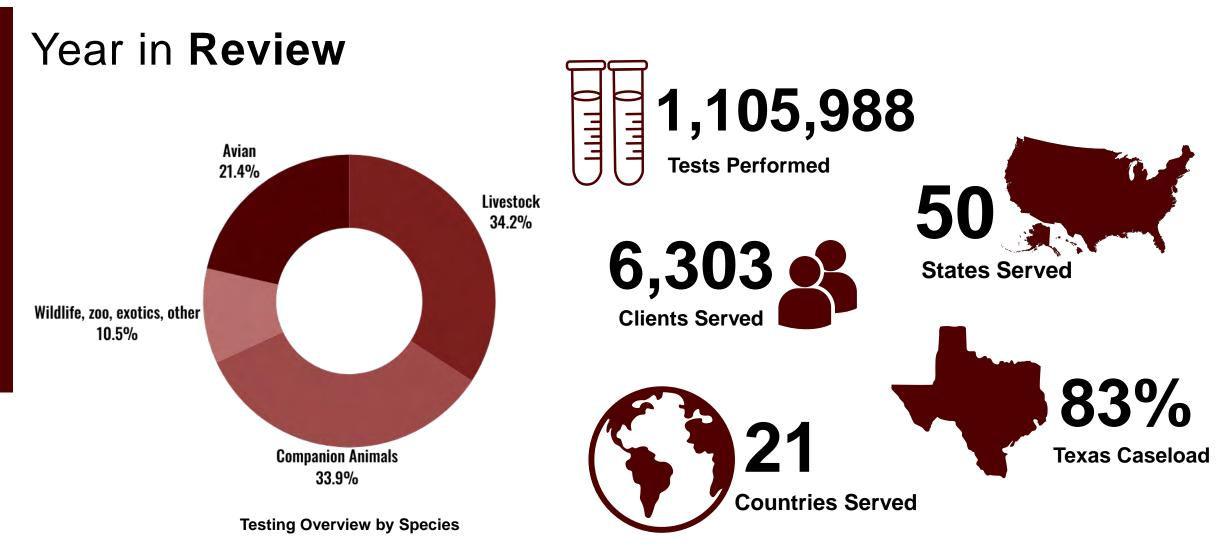


Amy K. Swinford, DVM, MS Agency Director



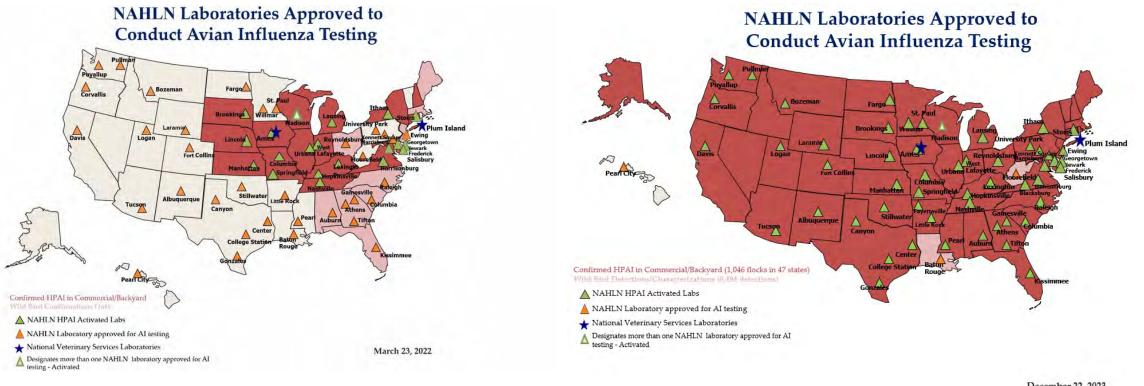


Prepared to Act

Metabolic Profile – Lactating Herd | Chemistry Profile Bluetongue Virus (AGID) | Amylase | BUN Porcine - Small Animal | Non-Estrified Fatty Acids | Complete **Reproductive and Respiratory Syndrome Virus** Blood Count | Histopathology - Biopsy | GGT (ELISA) | Urolith Composition (FTIR) | Fibrinogen Glycolic Acid (GC/MS) | Herbicide Infectious Bronchitis Virus | Canine Parvovirus (HI) Eastern Equine Encephalitis **O-fever** (GC/MS) | Protein Electrophoresis – Equine Influenza Virus Antibody Titer Panel (HI) melamine **Classical Swine Fever** Anticoagulant Rodenticides (LC/MS) Chagas botulisim Urine | Avian Paramyxovirus Vitamin E (HPLC) | ALT Brucella canis (IFA) Bovine Spongiform Encephalopathy Bovine Viral Diarrhea Calcium | CK | Contagious equine metritis Virus (IHC) | Fractional Excretion Cholesterol Electrolyte Profile Creatinine Brucellosis Johne's disease Necropsy | Chlamydia **Piroplasmosis** Trypanosoma cruzi **Newcastle Disease Virus** African Swine Fever spp. (rtPCR) (IFA) | Neospora Tuberculosis caninum (IFA) **Highly Pathogenic Avian Influe** Constraint Screen | Iron Profile Packed Cell Leptospira Panel Volume | AST | ic Wasting Antibiotic **Urinalysis** Susceptibility - Food Bile Acid Canine Influenza Virus Animal (Kirby-Bauer) Beta-Hydroxybutyrate trichomoniasis e Virus West Equine Arteritis Virus | Dermatopathology | Equine Uterine Biopsy salmonellosis Mycobacterium avium spp. paratuberculosis G6S Detection (rtPCR) | Infectious Laryngotracheitis Foot and Mouth Disease (rtPCR) | Malignant Catarrhal Fever (rtPCR) Virus (rtPCR) | Bovine Respiratory Syncytial Virus |



Highly Pathogenic Avian Influenza

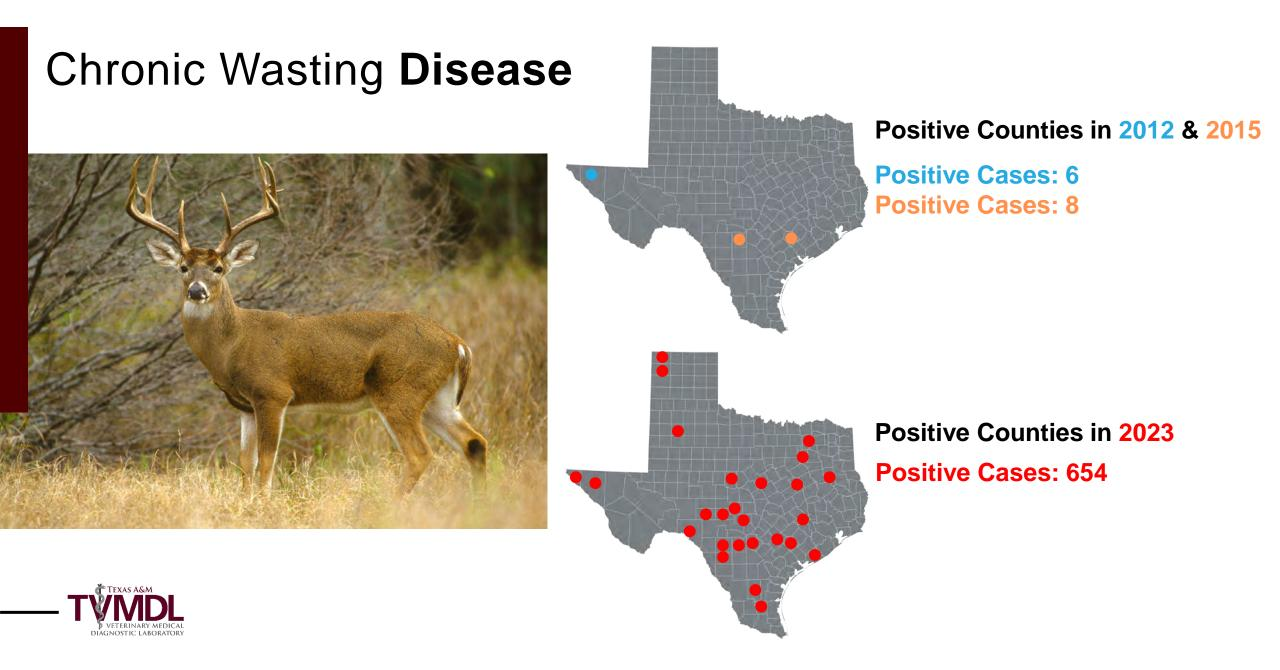


March 23, 2022



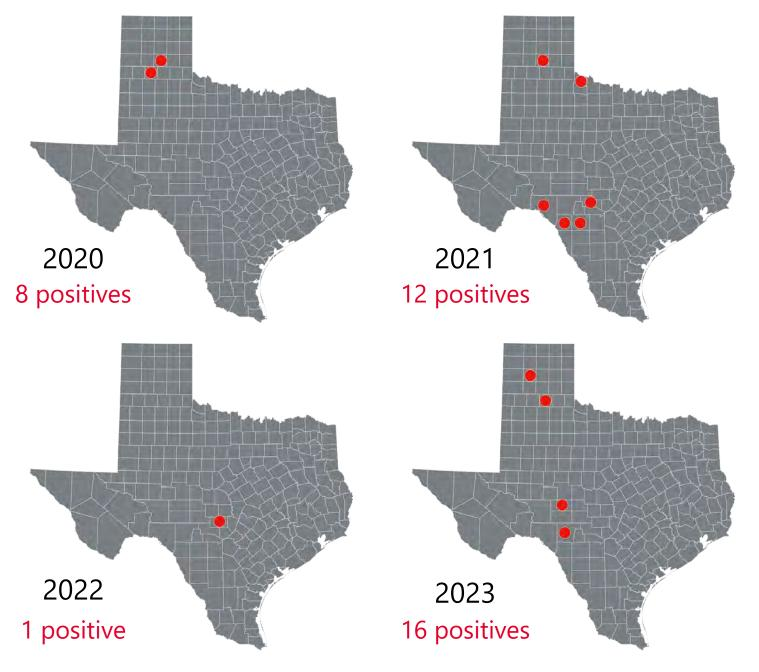
December 22, 2023





Anthrax in **Texas**







TEXAS A&M TEXAS A&M VETERINARY MEDICAL DIAGNOSTIC LABORATORY

Protecting animal and human health through diagnostics